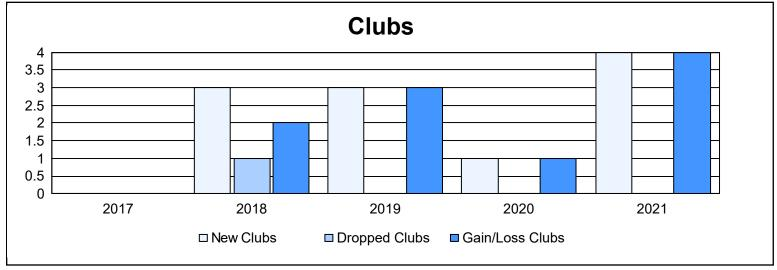
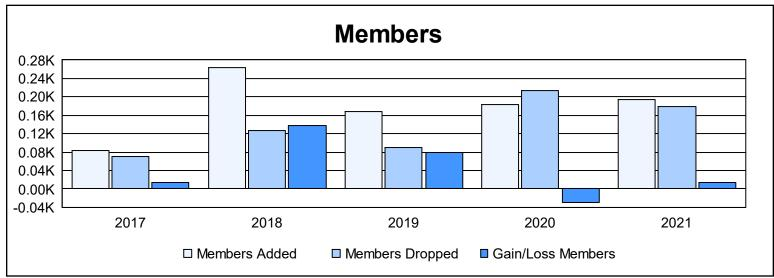
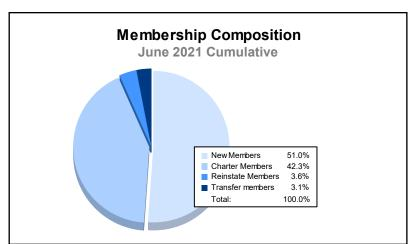
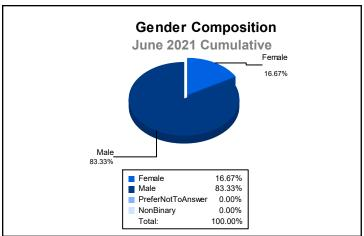
District 409 As of June 2021 Cumulative

Year	New Clubs	Dropped Clubs	Gain/ Loss Clubs	New Members	Charter Members	Reinstate Members	Transfer Members	Total Member Added	Total Members Dropped	Gain/ Loss Members
2016-2017	0	0	0	73	0	10	0	83	70	13
2017-2018	3	1	2	170	85	9	0	264	127	137
2018-2019	3	0	3	63	88	16	1	168	89	79
2019-2020	1	0	1	36	76	71	0	183	213	-30
2020-2021	4	0	4	99	82	7	6	194	180	14
Average	2	0	2	88	66	23	1	178	136	43









MBR0065 Page 2 of 2 11/15/2021 2:31:50AM